

2525-8 Pioneer Avenue, Vista, CA 92081 USA Phone 760 599 4720 FAX 760 599 4383 www.rayallencompany.com

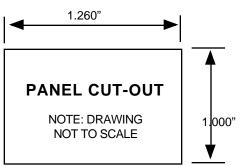
## **GWL-1 Gear Warning Lights**

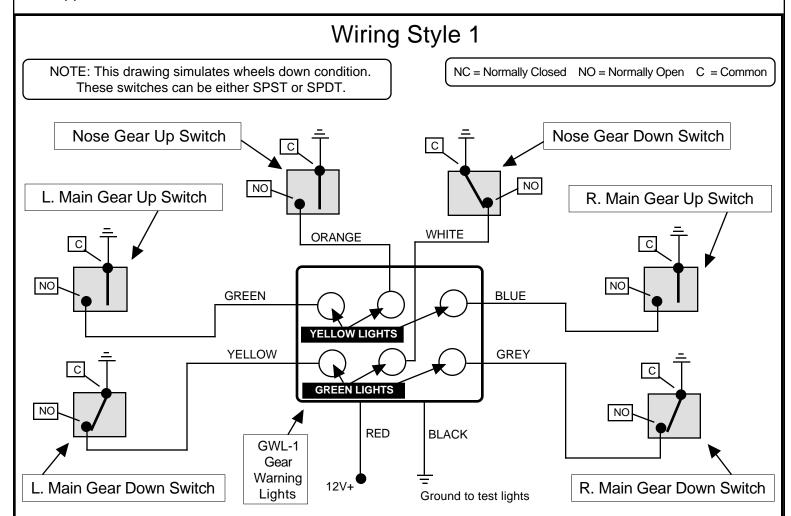


The GWL-1 Gear Warning Lights are designed to provide bright, clear indication of whether your landing gear is down. The switches to activate the lights are not provided. Be sure to use good quality, Single Pole, Double Throw (SPDT) switches in your gear system. The green lights signify when the gear is down, the yellow lights show that the gear is in the fully retracted position. This will require a total of six switches to be installed and activated by the gear legs (see **Wiring Style 1** below).

A simpler method is to wire the yellow lights to the gear down switches in the "Normally Closed" position. This method, described in **Wiring Style 2** on page 2, will require SPDT switches. Using this method, the yellow lights will not actually indicate that the gear is in the "Up" position. Instead, the yellow lights will only tell you that the gear is **not** contacting the gear down switch.

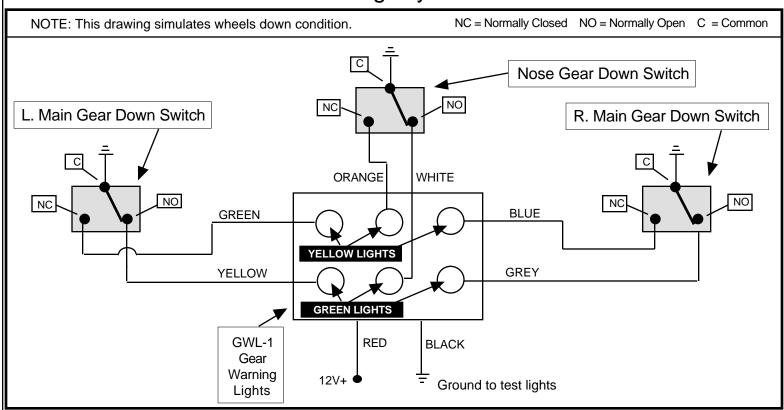
Wire according to **Wiring Style 3** on page 2 to have the three yellow lights display "gear in transit" and then turn off when the gear up switches are tripped.





**Warning**: Installation and use of Ray Allen Company products is the responsibility of the aircraft designer and builder. Use of Ray Allen products in any application which will exceed their capability can cause failure leading to injury or death.

## Wiring Style 2



## Wiring Style 3

